## **SC5065 Extended Data Sheet**





- Frequency range: 300 kHz 9 GHz
- Wide output power range: -45 dBm to +15 dBm
- Dynamic range: 140 dB (10 Hz IF bandwidth) typ.
- Measurement time per point: 16 µs per point, min typ.
- 16 logical channels with 16 traces each max.
- Automation programming in Python, LabVIEW, MATLAB, .NET, etc.

- Time domain and gating conversion included
- Frequency offset mode, including vector mixer calibration measurements
- Up to 500,001 measurement points
- Multiple **precision calibration** methods and automatic calibration

## **SC5065 Specifications**<sup>1</sup>



160 mm

Image shows actual size

#### **Primary Specifications**

Impedance	50 Ohm
Test port connector	type N, female
Number of test ports	2
Frequency range	300 kHz to 6.5 GHz
Full frequency accuracy	±5·10 <sup>-6</sup>
Frequency resolution	1 Hz
Number of measurement points	2 to 500,001
Measurement bandwidths (with 1/1.5/2/3/5/7 steps)	1 Hz to 1 MHz
Dynamic range <sup>2</sup>	
300 kHz to 1 MHz	125 dB
1 MHz to 5 MHz 135 dB (138 dB t	
5 MHz to 4 GHz	140 dB
4.0 GHz to 6.5 GHz	138 dB (140 dB typ.)

#### **Effective System Data**

300 kHz to 6.5 GHz	
Directivity	46 dB
Source match	40 dB
Load match	46 dB
Reflection tracking	±0.10 dB
Transmission tracking	±0.08 dB

#### **Uncorrected System Performance**

300 kHz to 6.5 GHz	
Directivity	15 dB
Source match	15 dB
Load match	15 dB

#### **Measurement Accuracy**

Accuracy of transmission measurements <sup>₄</sup>	Magnitude / Phase
300 kHz to 1 MHz	
0 dB to +15 dB	±0.2 dB / ±2°
-40 dB to 0 dB	±0.1 dB / ±1°
-60 dB to -40 dB	±0.2 dB / ±2°
-80 dB to -60 dB	±1.0 dB / ±6°
1 MHz to 5 MHz	
0 dB to +15 dB	±0.2 dB / ±2°
-50 dB to 0 dB	±0.1 dB / ±1°
-70 dB to -50 dB	±0.2 dB / ±2°
-90 dB to -70 dB	±1.0 dB / ±6°
5.0 MHz to 4 GHz	
0 dB to +15 dB	±0.2 dB / ±2°
-55 dB to 0 dB	±0.1 dB / ±1°
-75 dB to -55 dB	±0.2 dB / ±2°
-95 dB to -75 dB	±1.0 dB / ±6°
4.0 GHz to 6.5 GHz	
0 dB to +13 dB	±0.2 dB / ±2°
-55 dB to 0 dB	±0.1 dB / ±1°
-75 dB to -55 dB	±0.2 dB / ±2°
-95 dB to -75 dB	±1.0 dB / ±6°
Accuracy of reflection measurements <sup>5</sup>	Magnitude / Phase
-15 dB to 0 dB	±0.4 dB / ±3°
-25 dB to -15 dB	±1.0 dB / ±6°
-35 dB to -25 dB	±3.0 dB / ±20°
Trace noise magnitude (IF bandwidth 3 kHz)	
300 kHz to 6.5 GHz	0.003 dB rms
Temperature dependence	
300 kHz to 6.5 GHz	0.02 dB/°C

[1] All specifications subject to change without notice. [2] The dynamic range is defined as the difference between the specified maximum power level and the specified noise floor. The specification applies at 10 Hz IF bandwidth. [3] Reflection and transmission measurement accuracy applies over the temperature range of  $(73 \pm 9)$  °F or  $(23 \pm 5)$  °C after 40 minutes of warming-up, with less than 1 °C deviation from the full two-port calibration temperature, at output power of 0 dBm. Frequency points have to be identical for measurement and calibration (no interpolation allowed). [4] Transmission specifications are based on a matched DUT, and IF bandwidth of 10 Hz. [5] Reflection specifications are based on an isolating DUT. [6] Specification applies over entire frequency range, at output power of 0 dBm. © Copper Mountain Technologies - www.coppermountaintech.com - Rev. 2022Q1

# **SC5065 Specifications**<sup>1</sup>

### **Test Port Input**

Noise floor	
300 kHz to 1 MHz	-120 dBm/Hz
1 MHz to 5 MHz	-130 dBm/Hz
5 MHz to 6.5 GHz	-135 dBm/Hz
Damage level	+26 dBm
Damage DC voltage	35 V

#### **Test Port Output**

Power range	
300 kHz to 4 GHz	-45 dBm to +15 dBm
4.0 GHz to 6.5 GHz -45 dBm to +13 d	
Power accuracy	±2 dB
Power resolution	0.05 dB
rmonic distortion <sup>6</sup> -8 dBc	
Non-harmonic spurious <sup>6</sup>	-15 dBc

#### **Measurement Speed**

ime per point 16 µs typ.		i μs typ.	
Port switchover time	itchover time 200 µs		200 µs
Typical cycle time vs numb	er of measurement	ooints	
Frequency range	Number of points	Uncorrected	2-port calibration
	51	1.6 ms	3.2 ms
from 300 kHz to 6.5 GHz	201	4.3 ms	8.6 ms
IF bandwidth 1 MHz	401	7.5 ms	15.0 ms
	1601	26.7 ms	53.7 ms
	51	1.2 ms	2.6 ms
from 4 GHz to 5 GHz	201	3.5 ms	7.4 ms
IF bandwidth 1 MHz	401	6.6 ms	13.5 ms
	1601	23.0 ms	46.6 ms

### **Frequency Reference Input**

Port	Ref IN 10 MHz
External reference frequency	10 MHz
Input level	-3 dBm to 3 dBm
Input impedance	50 Ohm
Connector type	BNC, female
Connector type	BINC, temale

## Frequency Reference Output

0 MHz	Ref OUT 10 MH		Port
z	10 MHz	equency	Internal reference freque
3 dBm	-1 dBm to 3 dB	nal level at 50 Ohm impedance	Output reference signal
male	BNC, female		Connector type
1	BNC, fer		Connector type

### **Trigger Input**

Port Ext Trig In	
Input level	
Low threshold voltage	1.1 V
High threshold voltage	2.6 V
Input level range	0 V to + 5 V
Pulse width	≥2 µs
Polarity	positive or negative
Input impedance	≥2 kOhm
Connector type	BNC, female

### **Trigger Output**

Port	Ext Trig Out
Maximum output current	20 mA
Output level	
Low level voltage	0.0 to 0.6 V
High level voltage	3.0 to 3.8 V
Polarity positive or negati	
Connector type	BNC, female

### System & Power

CPU frequency1.5 GHzRAM1 GBInterfaceUSB 2.0Connector typeUSB BInput power (VNA)9 V DC to 15 V DCInput power consumption (VNA)18 WPower supply (Main Outlet)110-240 V, 50/60 HzPower consumption (Main Outlet)21 W	Operating system	Windows 7 and above	
Interface USB 2.0   Connector type USB B   Input power (VNA) 9 V DC to 15 V DC   Input power consumption (VNA) 18 W   Power supply (Main Outlet) 110-240 V, 50/60 Hz	CPU frequency	1.5 GHz	
Connector type USB B   Input power (VNA) 9 V DC to 15 V DC   Input power consumption (VNA) 18 W   Power supply (Main Outlet) 110-240 V, 50/60 Hz	RAM	1 GB	
Input power (VNA) 9 V DC to 15 V DC   Input power consumption (VNA) 18 W   Power supply (Main Outlet) 110-240 V, 50/60 Hz	Interface	USB 2.0	
Input power consumption (VNA) 18 W   Power supply (Main Outlet) 110-240 V, 50/60 Hz	Connector type	USB B	
Power supply (Main Outlet) 110-240 V, 50/60 Hz	Input power (VNA)	9 V DC to 15 V DC	
	Input power consumption (VNA)	18 W	
Power consumption (Main Outlet) 21 W	Power supply (Main Outlet)	110-240 V, 50/60 Hz	
	Power consumption (Main Outlet)	21 W	

### **Factory Adjustment**

Recommended factory adjustment interval	3 years	

#### **Dimensions**

Length	297 mm
Width	160 mm
Height	44 mm
Weight	1.7 kg (60 oz)

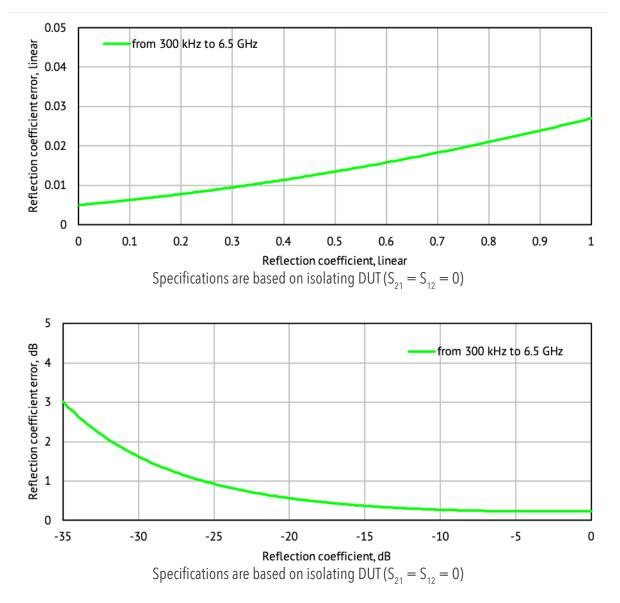
### **Environmental Specifications**

Operating temperature	+5 °C to +40 °C (41 °F to 104 °F)
Storage temperature	-50 °C to +70 °C (-58 °F to 158 °F)
Humidity	90 % at 25 °C (77 °F)
Atmospheric pressure	70.0 kPa to 106.7 kPa

3

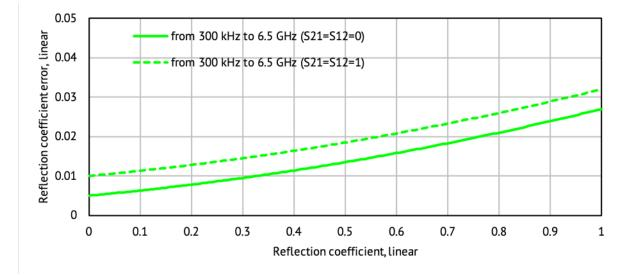
## **Reflection Accuracy Plots**

### **Reflection Magnitude Errors**



## **Reflection Accuracy Plots**

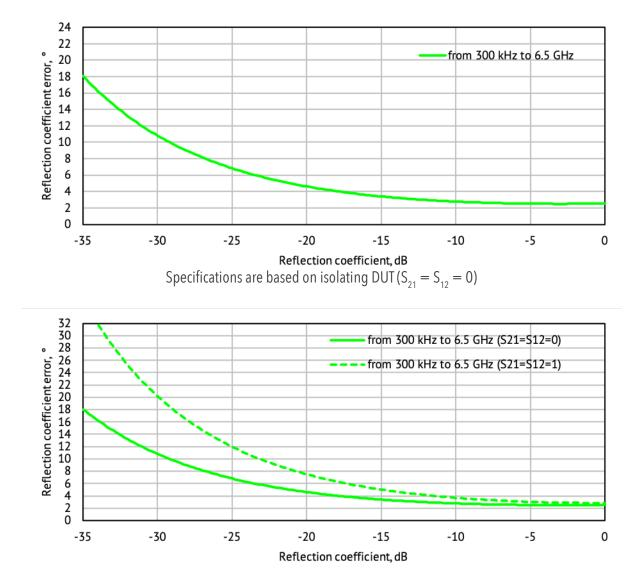
### **Reflection Magnitude Errors**





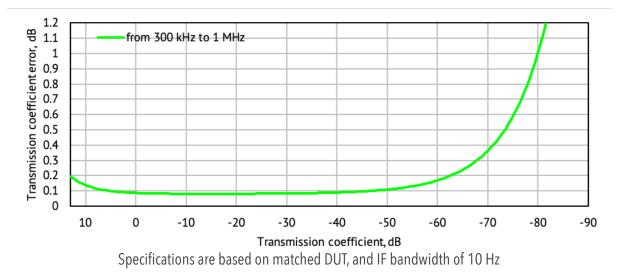
## **Reflection Accuracy Plots**

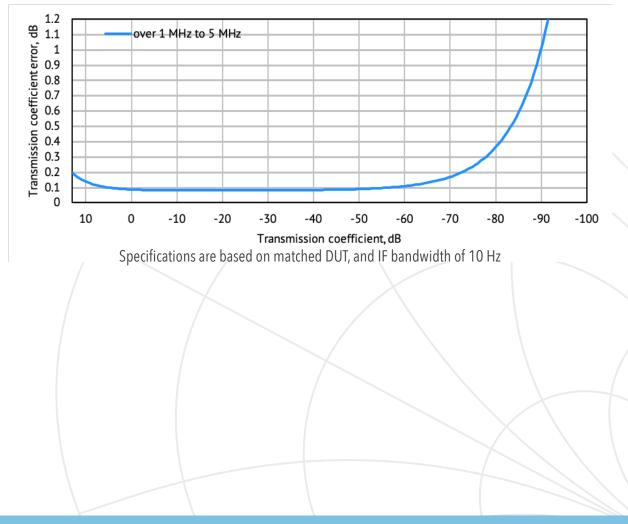
#### **Reflection Phase Errors**



## **Transmission Accuracy Plots**

#### **Transmission Magnitude Errors**

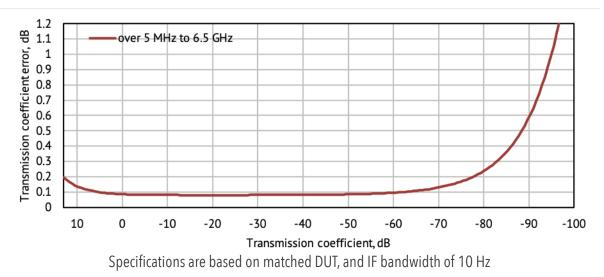




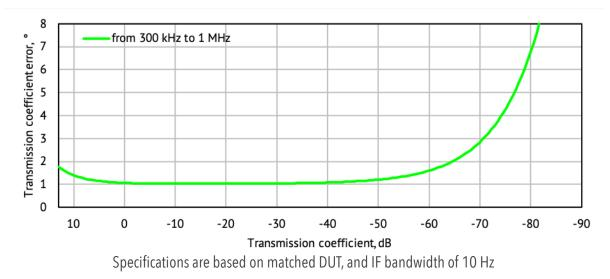
7

## **Transmission Accuracy Plots**

#### **Transmission Magnitude Errors**

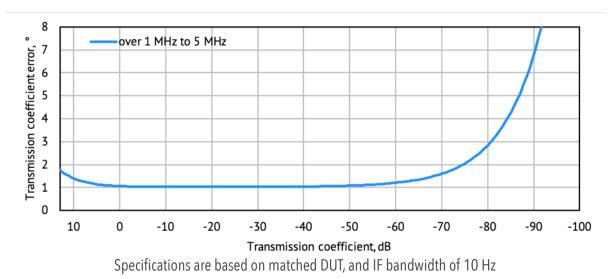


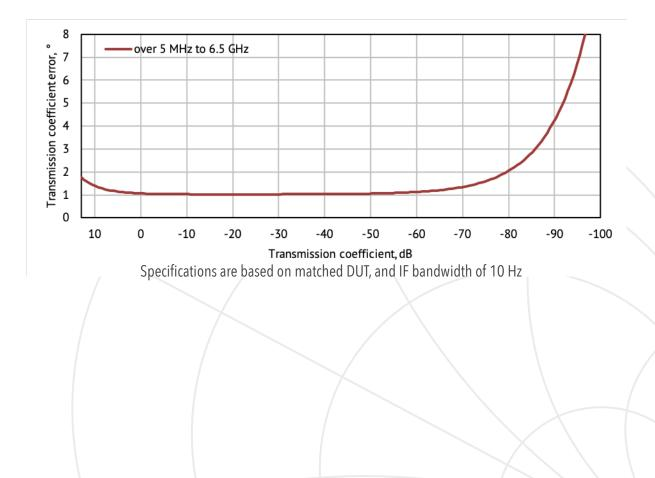
**Transmission Phase Errors** 



## **Transmission Accuracy Plots**

#### **Transmission Phase Errors**





9



Technology is supposed to move. It's supposed to change and update and progress. It's not meant to sit stagnant year after year simply because that's how things have always been done.

The engineers at Copper Mountain Technologies are creative problem solvers. They know the people using VNAs don't just need one giant machine in a lab. They know that VNAs are needed in the field, requiring portability and flexibility. Data needs to be quickly transfered, and a test setup needs to be easily automated and recalled for various applications. The engineers at Copper Mountain Technologies are rethinking the way VNAs are developed and used.

Copper Mountain Technologies' VNAs are designed to work with the Windows or Linux PC you already use via USB interface. After installing the test software, you have a top-quality VNA at a fraction of the cost of a traditional analyzer. The result is a faster, more effective test process that fits into the modern workspace. This is the creativity that makes Copper Mountain Technologies stand out above the crowd.

## We're creative. We're problem solvers.



## **Compact Series S Models Overview**

	SC5065	SC5090
Frequency Range	300 kHz to 6.5 GHz	300 kHz to 9 GHz
Dynamic Range	140 dB, typ.	140 dB, typ.
S-parameters	S11, S21, S12, S22	S11, S21, S12, S22

631 E. New York Street Indianapolis, IN 46202

United States: +1.317.222.5400 Latin America: +1.954.706.5920 APAC: +65.63.23.6546 EMEA: +44 75 03 69 21 13

WWW.COPPERMOUNTAINTECH.COM