

SMG1000X Arbitrary Waveform Generator



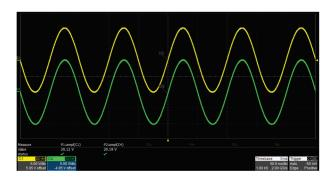
Key Features

- Dual-channel, with bandwidth up to 60MHz and amplitude up to 20Vpp
- 150MSa/s sampling rate
- 14-bit vertical resolution
- 16kps waveform length
- Lower jitter Pulse waveforms
- Square wave with frequency up to 60MHz and jitter less than 300ps+0.05ppm of period
- Analog and digital modulation types: AM, DSB-AM FM, PM, FSK, ASK, PSK and PWM
- Sweep and Burst functions
- High precision Frequency Counter
- Standard interfaces: USB Host, USB Device (USBTMC), LAN (VXI-11) Optional interface: GPIB
- 4.3" TFT-LCD display

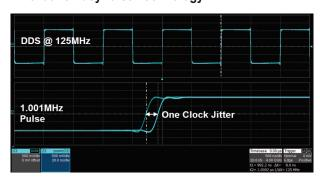
Technical Specifications	SMG1062X	SMG1032X	
Bandwidth	60MHz	30MHz	
Sampling Rate	150MSa/s		
Frequency Resolution	1µHz		
Frequency Accuracy	± 25ppm		
Vertical Resolution	14 bit		
Waveform lenght	16kpts		
Num. of channels	2		
Max. Amplitude	20Vpp		
Display	4.3" display 480 x 272 x RG	В	
Interface	Standard: USB Host, USB D	Standard: USB Host, USB Device, LAN Optional, GPIB (USB-GPIB adaptor)	

Identical dual output-channels with high performance

Capable of outputting large signals at high frequencies. dual-channels, 20 Vpp amplitude can be guaranteed at up to 10 MHz.

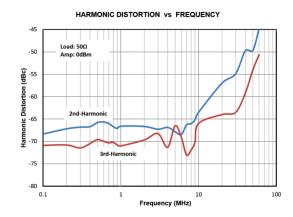


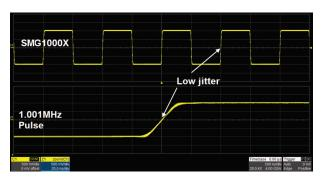
Innovative EasyPulse Technology



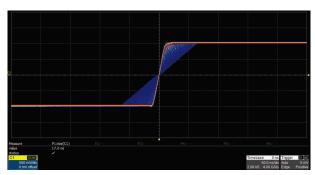
Low Distortion Output

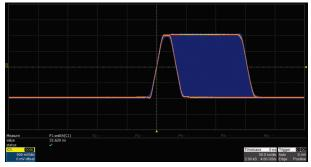
With 0 dBm output, the THD (Total Harmonic Distortion) is less than 0.075%. Harmonics and spurs are less than -40 dBc throughout the entire bandwidth.





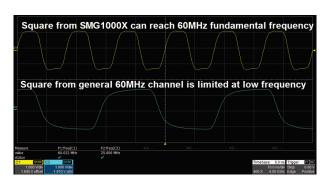
When a Pulse waveform is generated by a common DDS generator, there will be a one-clock-jitter if the sampling rate is not an integer-related multiple of the output frequency. SMG1000X Easy Pulse technology successfully overcomes this weakness in DDS designs and helps to produce low jitter Pulse waveforms.

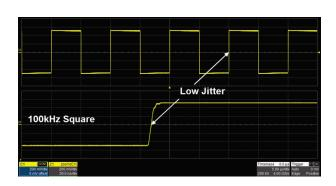




The rise/fall times can be set independently to the minimum of 16.8 ns at any frequency and to the maximum of 22.4 s. The adjustment step is as small as 100 ps. The Pulse width can be fine-tuned to the minimum of 32.6 ns with the adjustment step as small as 100 ps.

High performance Square Waves

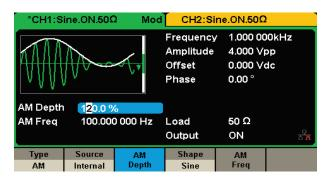




Benefitting from a special square-wave generating circuitry, the Square from the SMG1000X breaks the 60 MHz bandwidth barrier, reaching rise/fall times of less than 4.2 ns, and frequencies up to 60 MHz.

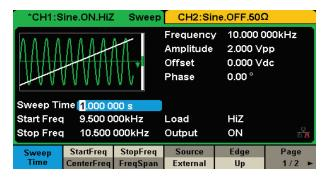
Characteristics

Modulation



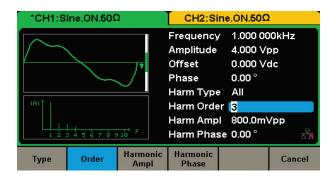
Multiple modulation types: AM, DSB-AM, FM, PM, FSK, ASK, PSK and PWM. The modulation source can be configured as "Internal" or "External".

Sweep



Two Burst modes, "N cycle" and "Gated". The Burst source can be configured as "Internal", "External" or "Manual".

Harmonics Function

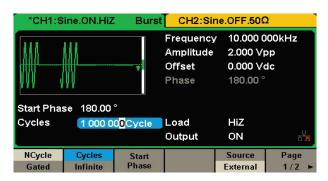


Up to 10 harmonics may be generated. Amplitude and phase of each harmonic can be set independently

Arbitrary Waveform Software EasyWave

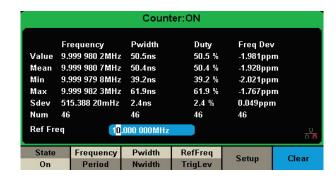
EasyWave is a powerful arbitrary waveform editing software program that supports several ways to generate arbitrary waveform such as manual drawing, linedrawing, equation-drawing, coordinate-drawing, etc. It is quite convenient for users to edit their own arbitrary waveforms through EasyWave.

Burst



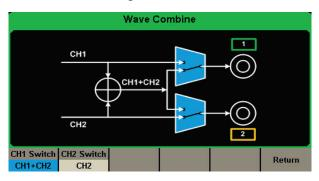
Two Burst modes, "N cycle" and "Gated". The Burst source can be configured as "Internal", "External" or "Manual".

Frequency Counter

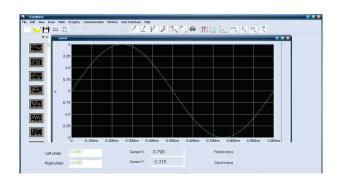


High precision Frequency Counter with an input frequency range of 0.1 Hz-200 MHz.

Waveform Combining



Capable of combining the waveforms of 2 channels from internal, providing more flexible tools to generate complex waveforms.



Specifications

All specifications apply to both channels, unless otherwise stated. All specifications are not guaranteed unless the following conditions are met.

- •The generator is within calibration period of validity.
 •The generator has been working continuously for at least 30 minutes at a specified temperature (18°C-28°C)

Technical Specifications	SMG1062X	SMG1032X
Sine Characteristics		
Frequency	1µHz – 60MHz	1µHz – 30MHz
Harmonic distortion	-60 dbc 0dbm (0dbm, 0 – 10MHz) -50 dbc 0dbm (0dbm, 10 – 30MHz) -45 dbc 0dbm (0dbm, 30 – 60MHz)	
Total Harmonic Distortion	0.075% (0dBm, 10Hz – 20kHz)	
Non-harmonic spurious	-65 dBc (0dbm, 0 – 10MHz) -55 dBc (0dbm, 10 – 30MHz) -45 dBc (0dbm, 30 – 60MHz)	
Square Characteristics		
Frequency	1μHz – 60MHz	1μHz – 30MHz
Rise/fall times	4.2ns (10% – 90%, 1Vpp, 50 Ω load)	3.5ns (10% – 90%, 1Vpp, 50Ω load)
Overshoot	3% (100kHz, 1Vpp, 50Ω load)	
Duty cycle	0.001 – 99.999%	
Jitter (rms), Cycle to cycle	300ps + 0.05 ppm of period (1Vpp, 50 Ω load)	
Pulse Characteristics		
Frequency	1μHz – 12.5MHz	
Resolution	6 digits	
Pulse width	32.6ns	
Pulse width accuracy	± (0.01% + 1ns)	
Rise/fall times	16.8ns – 22.4s (10% – 90%, 1Vpp, 50Ω load, Subject to pulse width limits)	
Overshoot	3% (100kHz, 1Vpp)	
Duty Cycle	0.001 – 99.999%	
Duty cycle resolution	0.001%	
Jitter (rms) cycle to cycle	300ps + 0.05ppm of period (1Vpp, 50Ω load)	
Noise Characteristics		
-3db Bandwidth	60MHz	
Ramp Characteristics		
Frequency	1μHz – 500kHz	
Symmetry	0 – 100%	
Linearity	1% (Percentage of peak – peak output, 1kHz, 1Vpp, 100%)	
Arbitrary Wave characteristics		
Frequency	1µHz – 6MHz	
Waveform length	16kpts	
Sampling rate	150MSa/s	
Vertical solution	14bit	
Jitter (pk–pk)	6.7ns	
Built in Arb waveform types	196	
DC Characteristics		
Range	± 10V (Hiz load) ± 5V (50Ω load)	
Accuracy	± (1% + 3mV) Hiz load	

Harmonic Characteristics		
Order	10	
Туре	Odd, Even, All	
Output Characteristics		
Range	4mVpp - 20Vpp (≤10MHz, HiZ load), $4mVpp - 10Vpp$ (>10MHz, HiZ load) $2mVpp - 10Vpp$ (≤10MHz, $50Ω$ load), $2mVpp - 5Vpp$ (>10MHz, $50Ω$ load)	
Accuracy	± (1%+1mVpp) 10kHz, sine, 0V offset	
Amplitude flatness	$\pm~0.3$ dB (50 Ω load, 2.5Vpp, compare to 10kHz sine)	
Output Impedance	50Ω (10kHz sine) ± 0.5Ω	
Output current	± 200mA	
Crosstalk	-70dBc (CH1- CH2) / (CH2 - CH1)	
Modulation Characteristics		
AM		
Carrier	Sine, Square, Ramp, Arb	
Modulation Source	Internal/External	
Modulating Wave	Sine, Square, Ramp, Noise, Arb.	
Modulation depth	0 – 120%	
Modulation frequency	1mHz – 20kHz (While modulation source is "Internal")	
FM		
Carrier	Sine, Square, Ramp, Arb	
Modulation Source	Internal/External	
Modulating Wave	Sine, Square, Ramp, Noise, Arb.	
Frequency deviation	0 – 0.5*BW (BW is limited by the max. output frequency)	
Modulation frequency	1mHz – 20kHz (While modulation source is "Internal")	
PM		
Carrier	Sine, Square, Ramp, Arb	
Modulation Source	Internal/External	
Modulating Wave	Sine, Square, Ramp, Noise, Arb.	
Phase deviation	0 – 360°	
Phase Noise, Typical	- 125 dBc/Hz at 10 kHz	
Modulation frequency	1mHz - 20kHz (While modulation source is "Internal")	
ASK		
Carrier	Sine, Square, Ramp, Arb	
Modulation Source	Internal/External	
Modulating Wave	Square with 50% duty cycle	
Keying frequency	1mHz - 50kHz (Limited by frequency setting while modulation source is "Internal")	
FSK		
Carrier	Sine, Square, Ramp, Arb	
Modulation Source	Internal/External	
Modulating Wave	Square with 50% duty cycle	
PWM		
Carrier	Pulse	
Modulation Source	Internal/External	
Modulating Wave	Sine, Square, Ramp, Noise, Arb	
Modulation frequency	1mHz - 1MHz (while modulation source is "Internal")	
Pulse width deviation resolution	6.67ns	

Burst Characteristics		
Carrier	Sine, Square, Ramp, Pulse , Noise, Arb.	
Туре	Count (1–1000000 cycles), Infinite, Gated	
Carrier Frequency	2mHz – BW (BW is the max. output frequency)	
Start/Stop phase	0 – 360°	
Internal period	1µs – 1000s	
Trigger Source	Internal, External, Manual	
Gated Source	Internal / External,	
Trigger delay	100s	
Sweep Characteristics		
Carrier	Sine, Square, Ramp, Pulse , Arb	
Туре	Linear, Log	
Direction	Up, Down	
Carrier frequency	1μHz – BW (BW is the max. output frequency)	
Sweep time	1ms - 500s	
Trigger Source	Internal, External, Manual	
Frequency Counter Characteristics		
Function	Frequency, Period, Positive/ Negative pulse width, Duty Cycle	
Coupling mode	AC, DC, HF REJ	
Frequency range	100mHz – 200MHz (DC coupling)	
Troquotioy range	10mHz – 200MHz (AC coupling)	
Input amplitudes	100mVrms to ± 2.5V (DC coupling, <100 MHz) 200mVrms to ± 2.5V (DC coupling, 100 MHz – 200 MHz) 100mVrms to 5Vpp (AC coupling, <100 MHz) 200mVrms to 5Vpp (AC coupling, 100MHz – 200MHz)	
Input Impedance	1ΜΩ	
Reference Clock Input / Output		
Reference Clock Input		
Frequency	10MHz	
Amplitudes	1.4Vpp	
Input impedance	5kΩ (AC coupling)	
Reference Clock Output		
Frequency	10MHz (Synchronized to Internal reference clock)	
Amplitudes	2Vpp – 3.3 Vpp (Hiz load)	
Output impedance	50Ω	
Auxillary In/Out Characteristics		
Trigger Input	0/4 55/4	
V _{IH}	2V to 5.5V	
V _{IL}	-0.5V to 0.8V	
Input impedance	100kΩ	
Pulse width	100ns	
Response time	100ns sweep, 600ns Burst	
Trigger Output	0.077	
V _{OH}	$3.8V (I_{OH} = -8mA)$	
V _{oL}	0.44V (I _{oL} = 8mA)	
Output impedance	100Ω	
Frequency	1MHz	

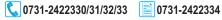
Sync Output	
V _{OH}	$3.8V (I_{OH} = -8mA)$
V_{oL}	0.44V (I _{oL} = 8mA)
Output impedance	100Ω
Input impedance	500ns
Frequency	1MHz
Auxiliary In / Out Characteristics	
Modulation Input	
Frequency	0 – 50kHz
Intput impedance	10kΩ
Amplitude @100% Modulation depth	11 to 13Vpp
General Characteristics	
Voltage	100 – 240Vrms (± 10%) 50 / 60Hz 100 – 120Vrms (± 10%) 400Hz
Power consumption	21W (typ.) 50 W Max. (Dual)
Display	
Color depth	24bit
Contrast ratio	350:1
Luminance	300 cd/m ²
Environment	
Operation Temperature	0 – 50°C
Storage Temperature	-20 – 60°C
Operating humidity	5 – 90% (≤30°C), 5 – 50% (40°C)
Non-operating humidity	5 – 95%
Operating attitude	3048m (≤30°C)
Non–Operating attitude	15000m
Calibration Interval	1 Year
Dimension	W : 260.3mm, H : 107.2mm, D : 295.7mm
Net Weight	3.43 Kg
Gross Weight	4.35 Kg
Compliance	
LVD	IEC 61010-1-2010
EMC	EN61326-1:2013
Accessories	Power Cord, BNC-BNC Cable, USB Cable, CD (Manual, Datasheet & Software)

Subject to Change

scientiFic

Scientific Mes-Technik Pvt. Ltd.

B-14, Pologround, Industrial Estate, Indore 452 015, India









www.scientificindia.com

Bengaluru 080-23452635 Chennai 044-42054180 Gujarat +917567463752 Hyderabad +917095228811

 ${\ oxdotsup{\,{}^{\square}}}\$ bangalore@scientificindia.com ${\ }{\ }{\ }{\ }{\ }$ chennai@scientificindia.com ☐ gujarat@scientificindia.com Kolkata +919673162333 Mumbai +919850901735 New Delhi +918889912554 +919850901735 Pune

⊠ kolkata@scientificindia.com

 □ ndelhi@scientificindia.com □ pune@scientificindia.com



